

Co-CEOs statement



Dimitri de Vreeze



Geraldine Matchett

"We are well advanced in the integration phase of the merger and excited by the positive response of customers to our enhanced business proposition, giving us even greater confidence in the delivery of our synergy targets. The performance of our Perfumery & Beauty and Taste, Texture & Health units in the first six months demonstrates the quality of these businesses and the synergy potential of the merger.

As communicated in our trading update of June 28, 2023, market conditions in our vitamin activities weakened throughout the first half, impacting in particular Animal Nutrition & Health, leading to an acceleration of our plans aimed primarily at structurally improving the earnings quality and reducing the volatility of our vitamins business. We expect these measures to deliver savings of around €200m annually. These are on top of our integration synergy cost savings.

Through principally the quality of our core activities, our targeted synergies and the decisive and impactful actions recently announced, we are confident that we will realize our mid-term financial targets. All of this is underpinned by the attractive opportunities presented by our highly complementary portfolio of ingredients, science and technologies enabling us to deliver superior innovation-led growth as the world leader in nutrition, health and beauty."

Innovators in health, nutrition and beauty

~30,000

passionate, talented, and diverse people in our global team 150+ years

of combined scientific discovery and innovation heritage

€12+ bn

combined revenue



Four high-performing and complementary businesses



Perfumery & Beauty (P&B) 30%



Taste, Texture & Health (TTH) 25%



Health, Nutrition & Care (HNC)
19%



Animal Nutrition & Health (ANH) 26%

% of H1 2023 pro forma revenues

H1 2023 highlights

- DSM and Firmenich merger successfully completed on May 8, 2023
- Integration progressing in-line with plan, with initial benefits of synergies already being delivered
- Perfumery & Beauty and Taste, Texture & Health delivered good performances in a volatile macro-economic environment
- Weak vitamin market conditions primarily affected Animal Nutrition & Health, but also, to a lesser extent, Health, Nutrition & Care, leading to an acceleration of plans to structurally improve performance



Financial highlights on a pro forma basis¹

Perfumery & Beauty and Taste, Texture & Health delivered good performances. Animal Nutrition & Health was significantly impacted by low vitamin prices, which also affected, but to a lesser extent, Health Nutrition & Care

The first half Adj. EBITDA reflects an estimated vitamin effect of around €200 million and a negative FX impact

Sales

H1 2023 Q2 2023 €6,152m €3,030m 5% lower 9% lower

Organic Sales Growth

H1 2023 Q2 2023 -5% -7%

Adj. EBITDA

H1 2023 Q2 2023

€929m €408m
21% lower 30% lower

Adj. EBITDA Margin

H1 2023 Q2 2023 15.1% 13.5% -300bps -400bps

Outlook for FY 2023

dsm-firmenich expects on a pro forma basis:

Adj. EBITDA 2023 €1,800-1,900m Within this outlook, the company estimates a negative vitamin effect on full year Adj. EBITDA of about €400 million and a negative foreign exchange effect of about €100 million



Perfumery & Beauty (P&B)¹

H1 Organic Sales Growth	H1 Adj. EBITDA	H1 Adj. EBITDA margin	Q2 Organic Sales Growth
0%	+4%	+80 _{bps}	-2%
€1,875m	€379m	20.2%	€903m

- Flat organic growth, with mid-single digit higher pricing, to counter higher input costs, offset by lower volumes in Ingredients
- Good performance in **Perfumery**, with strong growth in Fine Fragrances and solid growth in Consumer Fragrances
- Ingredients was weak, owing to destocking and the shutdown of the Pinova plant in Georgia, US in Q2 2023
- Personal Care performed well with good demand
- Adj. EBITDA up 4% vs H1 2022, despite negative FX, supported by strong pricing and continuous cost control. Adj. EBITDA margin up 80bps to 20.2%

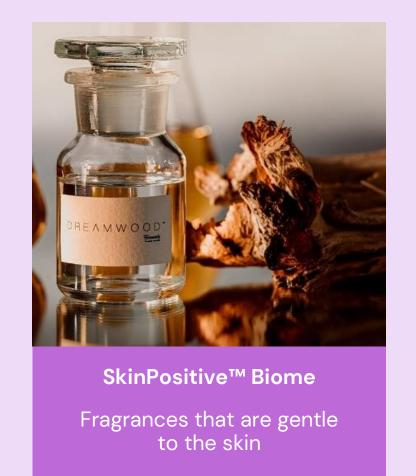
dsm-firmenich

¹Represents the figures on a pro forma basis, including the Firmenich results as if the merger had occurred on January 1, 2022, and with purchase price allocation adjustments included as of May 8, 2023. The pro forma figures represent the results from continuing operations – please also refer to the section <u>Definitions</u> in the <u>H1 2023 Press Release</u>

Innovations in Perfume & Beauty







Taste, Texture & Health (TTH)¹

H1 Organic Sales Growth

+1%

+7%

+12Obps

€1,533m

H1 Adj. EBITDA margin

+1 Adj. EBITDA margin

Q2 Organic Sales Growth

-2%

€761m

- Mid-single digit price increase almost fully offset by lower volumes
- Taste delivered a strong performance, more than offsetting a decline in Ingredients Solutions
- Solid conditions in key markets, incl. beverages, confectionary, fresh bakery & cereals, albeit with ongoing destocking across the board
- In Ingredients Solutions: solid performance in enzymes and cultures, while nutrients, yeast extracts and colorants were weak. Volumes impacted by deliberate decision to step away from some low-margin business
- Adj. EBITDA up 7% vs H1 2022, despite negative FX. Adj. EBITDA margin up 120bps to 18.9% driven by strong pricing and strong growth in Taste

dsm-firmenich

¹ Represents the figures on a pro forma basis, including the Firmenich results as if the merger had occurred on January 1, 2022, and with purchase price allocation adjustments included as of May 8, 2023. The pro forma figures represent the results from continuing operations – please also refer to the section Definitions in the HI 2023 Press Release

Innovations in Taste, Texture & Health



TasteGEM®, ModulaSENSE®, and TastePRINT® Removing calories from consumers' diets



Solutions to address specific off-notes in meat alternatives



Health, Nutrition & Care (HNC)¹

 H1 Organic Sales Growth
 H1 Adj. EBITDA margin
 Q2 Organic Sales Growth

 -5%
 -18%
 -300 bps

 €1,144m
 €220m
 19.2%

- High-single digit volume decline from continued destocking across various market segments, as well as stepping away from some low-priced vitamin sales. Prices up low-single digits to compensate for higher costs, albeit largely offset by lower prices in vitamins
- Dietary Supplements remained weak, i-Health continued to deliver a solid performance with its gut health, brain health and women's health solutions in a growing market. Pharma was down on a tough year-on-year comparison.
 Medical Nutrition was good and Biomedical was very strong. Early Life Nutrition had a challenging comparable period. HMOs saw strong customer interest and is expecting regulatory approval in H2 2023
- Adj. EBITDA down 18% y-o-y, with a vitamin effect of roughly €50m, resulting in a drop in Adj. EBITDA margins to 19.2%


¹Represents the figures on a pro forma basis, including the Firmenich results as if the merger had occurred on January 1, 2022, and with purchase price allocation adjustments included as of May 8, 2023. The pro forma figures represent the results from continuing operations – please also refer to the section <u>Definitions</u> in the <u>HI 2023 Press Release</u>

Innovations in Health, Nutrition & Care



Estroven Complete+
Ashwagandha
Addresses menopausal symptoms

and symptoms such as stress, fatigue and sleeplessness



AZO d-Mannose

Gummies offering additional protection to manage women's everyday urinary health



Adare Biome

Pioneer in the development and manufacturing of postbiotics
Acquisition completed
July 3, 2023

Animal Nutrition & Health (ANH)¹

 H1 Organic Sales Growth
 H1 Adj. EBITDA margin
 Q2 Organic Sales Growth

 -14%
 -73%
 -1170 bps
 -16%


 €1,571m
 €85m
 5.4%
 €786m

- Pricing down mid-single digit, volumes down high-single digit, due to oversupply in a weak market, with soft feed demand particularly in China
- While animal protein consumption has remained resilient overall in a strong inflationary environment, farmers' economics remained under pressure, leading to extreme destocking. These conditions very negatively impacted ANH's straight vitamin sales
- In response to the weakening of vitamin prices, dsm-firmenich decided to accelerate a series of actions to restructure its vitamin business, see page 22
- Performance solutions, incl. enzymes, gut health solutions, and mycotoxin management, performed well, delivering higher volumes and prices
- Adj. EBITDA down 73% year-on-year, with a vitamin effect of at least €150m. Adj. EBITDA margin declined to 5.4%

dsm-firmenich •••

¹Represents the figures on a pro forma basis, including the Firmenich results as if the merger had occurred on January 1, 2022, and with purchase price allocation adjustments included as of May 8, 2023. The pro forma figures represent the results from continuing operations – please also refer to the section <u>Definitions</u> in the <u>H1 2023 Press Release</u>

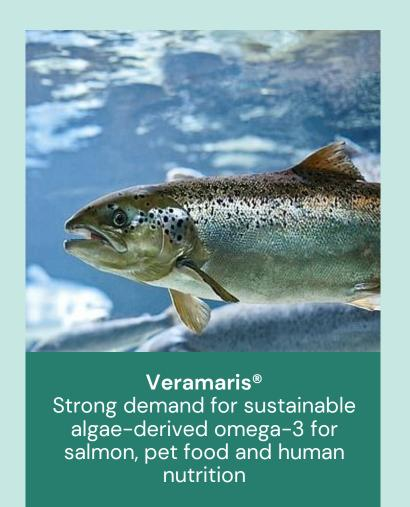
Innovations in Animal Nutrition & Health



Hiphorius, Proact 360, and Balancius®, innovations, all improving nutrient utilization and animal gut health



Bovaer®
Good progress, with successful global pilot projects and long-term agreements. First production from Scotland expected for 2025



Other financial highlights H1 2023 on a pro forma basis¹



€0.87

Core Adj. Earnings per Share compared to €2.14 in H1 2022



Core Return on Capital Employed down from 9.4% in H1 2022 due to lower Core Adj. EBIT and higher average Core Capital Employed



Total Working Capital, 27.4% of sales (vs H1 2022: 23.4%), up on inventories



€285m

Adj. Gross Operating
Free Cash Flow impacted
by the decrease in Adj.
EBITDA and increase in
operating working capital



€1,831m

Net Debt end of H1, (IFRS definition) is excluding ""hybrid note" and dividend payment (executed in July'23)

Sustainability – integrating two industry leaders – Planet



GHG scope 3 emissions (Intensity) reduction 28% by 2030

Purchased renewable electricity 100% by 2030 GHG scope 1&2 emissions (Absolute) 50% reduction by 2025

GHG scope 3 emissions (Absolute) 8% reduction by 2025

Purchased renewable electricity 100% by 2025

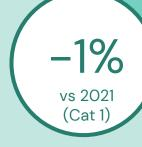
dsm-firmenich H1 2023 realization @ DSM

-35% vs 2016

-8% vs 2016 80%

dsm-firmenich H1 2023 realization @ Firmenich







Sustainability – integrating two industry leaders – Proud People

Safety & Health

New Safety, Health, Environment and Security (SHE&S) organization

Employee engagement

dsm-firmenich remains committed to addressing concerns, ensuring transparency, and supporting everyone throughout the transition period



PRIDE

83% of employees are proud to be part of dsm-firmenich.



WORK ENGAGEMENT

82% of employees feel passionate about their work and find it meaningful.



MANAGER

75% of employees are positive about their line manager.

Sustainable Portfolio Steering

dsm-firmenich is currently evaluating its Sustainable Portfolio Steering (SPS) methodology to ensure it is fitting the market environment of the newly formed company





dsm-firmenich on one page

We bring progress to life

WANT

Desirable **Essential NEED**

Sustainable MUST

Together, with our customers

Shape the future

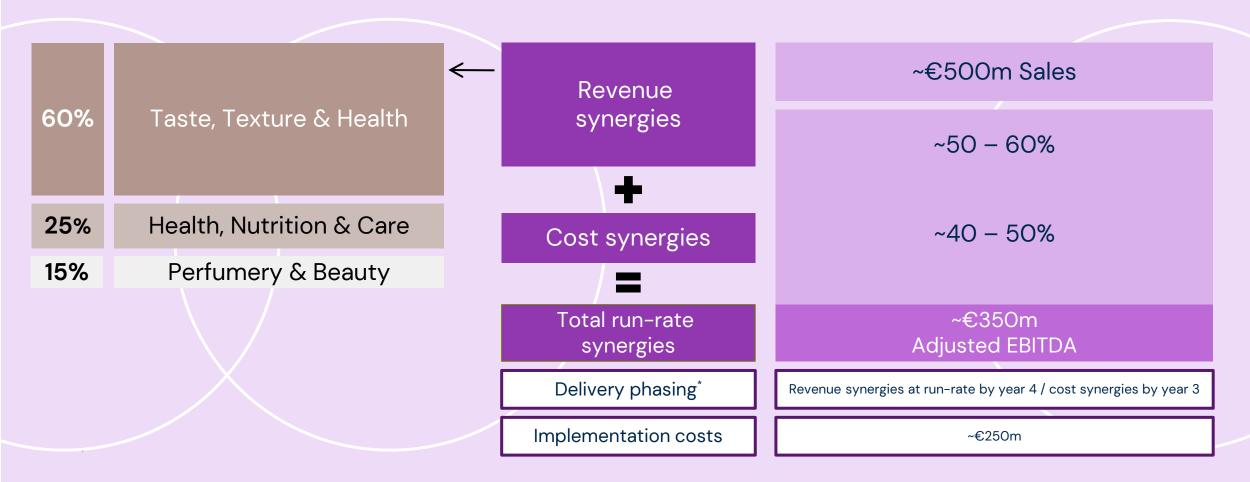
Be a force for good

Own the outcome

Synergies - driving substantial value creation with low integration risk

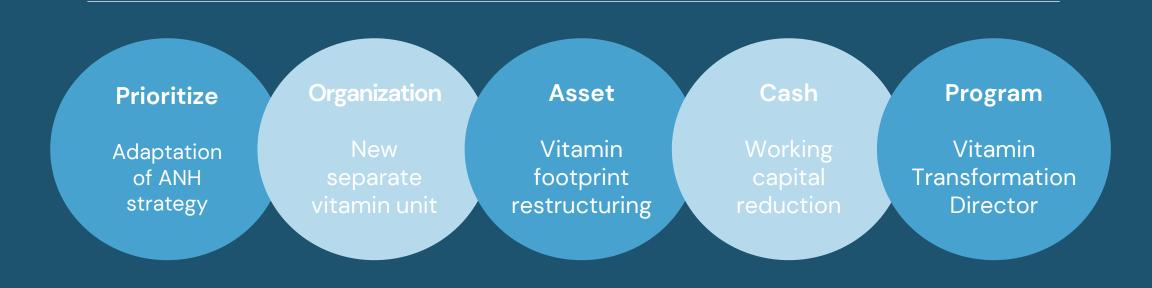
Revenue Synergy Breakdown

Substantial Value Creation



Vitamin transformation program: acceleration of strategic actions

dsm-firmenich will accelerate actions to increase the earnings quality by reducing its exposure to vitamins and resulting earnings volatility



Estimated savings of around €200 million per year with the run rate to be reached by the end of 2024*

dsm-firmenich is confident it will realize its mid-term financial targets

Mid-Term Financial Objectives **Sales**

Mid-single digit percentage of organic sales growth moving to a 5-7% range, supported by revenue synergies and innovations

EBITDA

Adjusted EBITDA Margin moving to the 22-23% range, supported by synergies and innovations

Financial Policy Balance sheet


Dividends


Net debt/Adjusted EBITDA ratio of 1.5-2.5x

Commitment to a strong investment grade credit rating

Average dividend pay-out of 40-60% of total net income







H2 Cash flow and Net Debt projection based on adj. EBITDA outlook guidance (August 2, 2023)

[This slide has been added to the presentation to investors on August 7, 2023]

IFRS Net debt end of H1 2023	€1.8bn ¹		
Adj. Gross Operating Free Cash Flow	€0.55-0.6bn	Operating cash generation (Adj. EBITDA, OWC, Capex)	
- Income Tax (€0.1bn)			
Adj. Net Operating Free Cash Flow	€0.45-0.5bn		
- APM (merger costs, integration, vitamin program) ²	(€0.4bn)	Depending on phasing APM cash spend, likely to be closer to (€0.2bn) in H2 2023	
- Dividend	(€0.4bn)		
- Other	(€0.2bn)	Including interest, hedging management share plans, leases, associates/JVs	
Free Cash Flow	(€0.5)-(0.55bn)		
- Buy-Out of remaining DSM BV shareholders ³	(€0.8bn)	Timing dependent on legal procedure; can be H2 2023 or 2024	
- PM: Small acquisitions	(€0.2bn)	Placeholder for potential buy-out of minority positions in dsm-firmenich subsidiaries	
- Divestment	(€0.1bn)	Remaining costs and taxes related to Materials divestment	
Net Cash Flow	(€1.6)-(1.65bn)		
Projected IFRS Net debt end of H2 2023	€3.4-3.5bn	Note: the cash-outflow on APM's could likely be €0.2bn lower in H2 2023 (phasing). Furthermore, the cash-outflows of €0.2bn for potential small acquisitions and €0.8bn for the Buy-Out could likely be in 2024. Timing of these one-off items can significantly lower the projected end of year 2023 IFRS net debt	

Per IFRS definition, the Net Debt excludes the €750m "Hybrid note". The cash-out of Adare Biome acquisition occurred in Q2 2023, and is therefore included in the H1 2023 Net Debt

2Merger related APM/exceptional costs are about €550m (of which about €300m transaction related costs and about €250m integration synergy costs), and another €200m APM are related the to the vitamin restructuring program, over the period 2023-2025. Of this about in total €750m, €0.2bn have already been spent in period 2022-2023 H1 and are therefore included in H1 2023 Net Debt. For H2 2023, €0.4bn cash outflow has been budgeted, though it is likely, dependent on phasing, that the figure will be closer to €0.2bn in H2 2023

³ On May 25, 2023, dsm-firmenich executed a share placement of 6.7 million ordinary shares that had been created at the incorporation of dsm-firmenich, but which had not been tendered for by DSM NV shareholders. dsm-firmenich intends to use these total proceeds of €733 million (included in H1 2023 Net Debt) to fund the cash consideration payable in relation to the buy-out procedure of the DSM NV shareholders that had not tendered

This presentation may contain forward-looking statements with respect to dsm-firmenich's future performance and position. Such statements are based on current expectations, estimates and projections of dsm-firmenich and information currently available to the company. dsm-firmenich cautions readers that such statements involve certain risks and uncertainties that are difficult to predict and therefore it should be understood that many factors can cause actual performance and position to differ materially from these statements. dsm-firmenich has no obligation to update the statements contained in this presentation, unless required by law. The numbers included in this presentation have not been audited and may contain information from various sources meant for illustrative purposes only

More details on dsm-firmenich's H1 2023 performance can be found in the H1 2023 results press release. A more comprehensive discussion of the risk factors affecting dsm-firmenich's business can be found on the company's corporate website, www.dsm-firmenich.com

This presentation to Investors includes information that is presented on a pro forma basis ('pro forma figures') as well as other alternative performance measures (APMs), and information that is presented in accordance with IFRS as issued by the International Accounting Standard Board ('IFRS figures').

We bring progress to life™